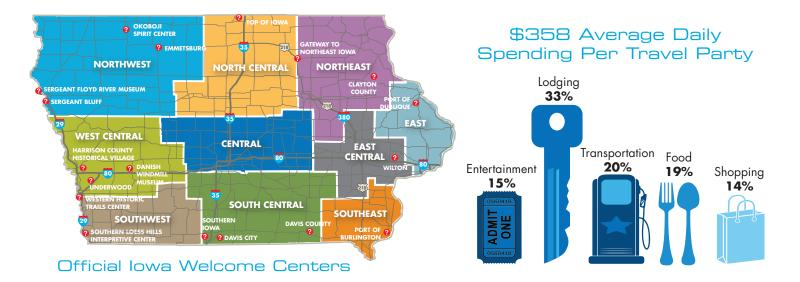
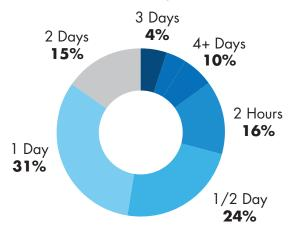


# 2018 IOWA WELCOME CENTER SURVEY REPORT




## Extended the Stay of the Traveler



lowa Welcome Center travel counselors influenced 34% of travelers to extend their stay in Iowa.





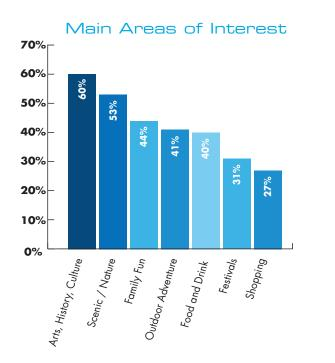


2.7 AVERAGE PARTY SIZE

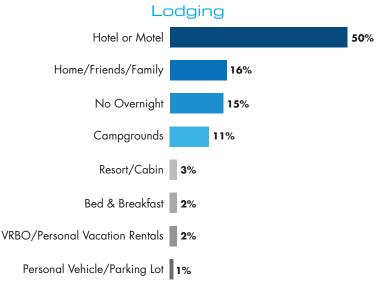
#### IOWA ECONOMIC DEVELOPMENT AUTHORITY

200 East Grand Avenue Des Moines, Iowa 50309 USA

International: +1.515.348.6260 Domestic: 888.472.6035



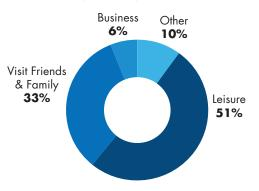
### Travelers' Places of Residence



### lowa 14.1% Minnesota 8.4% Illinois 5.8% Nebraska 5.2% 4.1% 4.0% % 4.0% 3.7% DESTINATION 3.6% WAS IOWA International/ 3.1%

#### 3.8 AVERAGE NUMBER OF DAYS IN IOUX MONDAY TUESDAY NEDNESDAY THURSDAY THURSDAY THURSDAY THURSDAY THURSDAY THURSDAY





The 2018 lowa Welcome Center Survey Report is administered to determine the trip characteristics of visitors stopping at the centers. Travelers were asked to complete a survey through a random sample process. A total of 10 centers administered 2,483 surveys. The results were tabulated and reported by the lowa Economic Development Authority's Tourism Office.

The full report is available at traveliowa.com/industry.

2.8%

2.4%

Canada Florida

Michigan

