


2019 IOWA WELCOME CENTER SURVEY REPORT

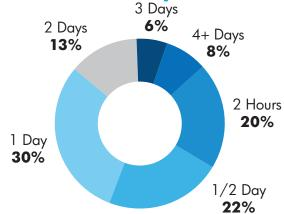


\$401.31 Average Daily Spending Per Travel Party



Official Iowa Welcome Centers

Extended the Stay of the Traveler



lowa Welcome Center travel counselors influenced 30% of travelers to extend their stay in lowa.



AVERAGE NUMBER OF TRIPS TO IOWA IN 2019

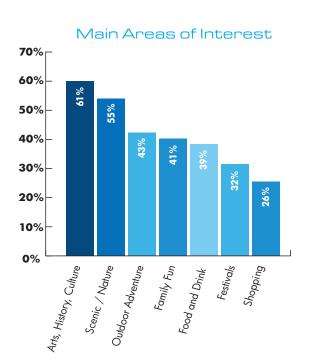




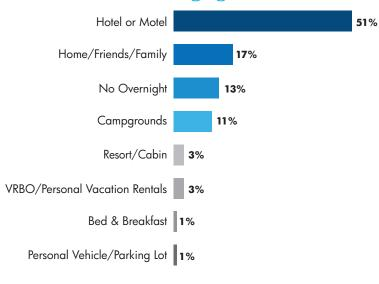
IOWA ECONOMIC DEVELOPMENT AUTHORITY

1963 Bell Avenue, Suite 200 Des Moines, Iowa 50315 USA

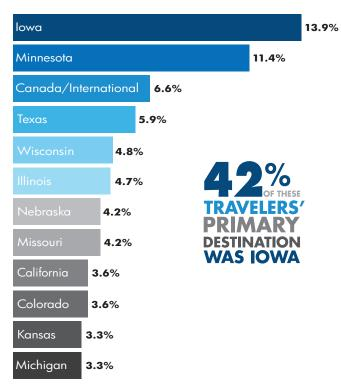
800.345.IOWA



Lodging



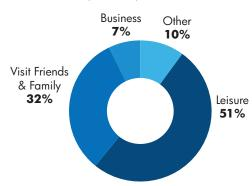
Travelers' Places of Residence



AVERAGE NUMBER OF DAYS IN IOWA



Trip Purpose



The 2019 lowa Welcome Center Survey Report is administered to determine the trip characteristics of visitors stopping at the centers. Travelers were asked to complete a survey through a random sample process. A total of 10 centers administered 2,483 surveys. The results were tabulated and reported by the Iowa Economic Development Authority's Tourism Office.

The full report is available at traveliowa.com/industry.







